


Safety GateProtective Systems




FEATURES

- Railing protection that meets or exceeds OSHA 1910.23 for elevated work platforms
- Gas strut ensures easy one handed operation
- Designed to stay in the open position when raised
- Available in 8 ft and 10 ft widths
- Constructed of carbon steel with durable yellow powder-coat finish
- Stainless-steel finish available
- Simple installation in about 20 minutes
- Total weight under 90 lbs.



Safety GateProtective Systems




Safety GATE shown in the closed position

The safety GATE provides pedestrian protection against falls from the loading dock and elevated work areas. The two rail design makes the unit highly visible whether the door is open or closed.

The custom gas struts make the vertical gate easy to open with just one hand. The tapered guides on the receiver post make for easy alignment and secure closing. The mounting posts also protect the door track from damage.

The safety GATE installs quickly by simply bolting the unit to the finished floor. The safety GATE is available in 8 ft and 10 ft widths.



In the open position the gate stores to right to allow the trailer to be loaded or unloaded.

W194N11481 McCormick Dr. | Germantown, WI 53022 allieddocksolutions.com | info@allieddocksolutions.com 800-643-5424



